



Instituto Nacional de Tecnologías de la Comunicación

NATIONAL NETWORK FOR SPAM MONITORING

Juan Díez González

Security Technician - INTECO-CERT

April, 2008

20th Annual FIRST Conference on Computer Security Incident Handling



Summary




Instituto Nacional de Tecnologías de la Comunicación

1. INTECO and INTECO-CERT

- **2.** Spam Monitoring Network
 - 1. Sensors Network in Spain
 - 2. Spam Network description
 - 1. Client side
 - 2. Server side
 - 3. Portal side
 - 3. Spam Web site
 - 4. Problems found

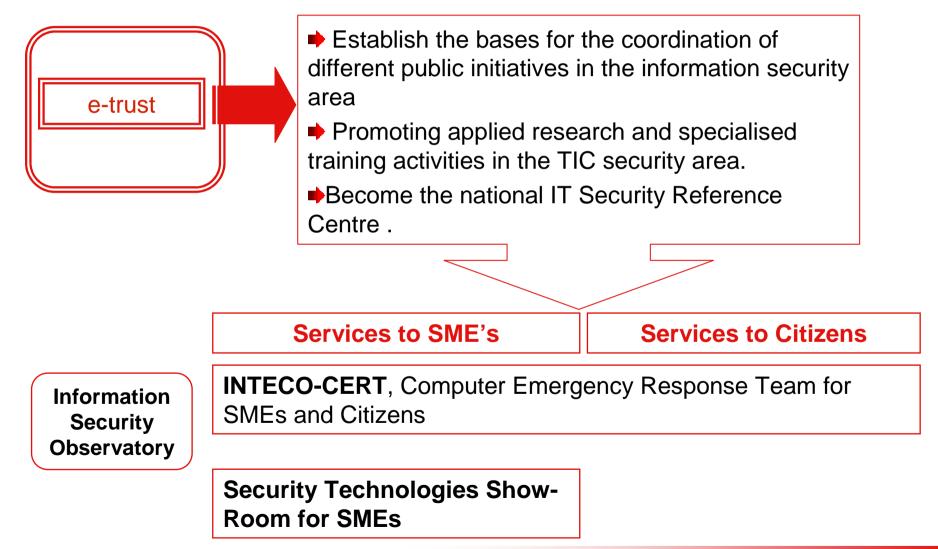


The National Communications Technology Institute





INTECO Security programs





INTECO-CERT. Objectives

- Increase the level of awareness in the security area and enforce the usage of security solutions for SMEs and homes.
- Provide provision of reactive and preventive services and procedures for security incidents.
- Present training facilities on technology and information security.
- Provide best practices, recommendations and advice.
- Show available security solutions for SMEs and citizens

INTECO-CERT Services



- Subscription to security reports, alerts
- News, events
- Online virus warnings, software vulnerabilities, **spam**.
- Training Services: Tutorials, manuals, online courses.
- Protection Services: free tools, software updates.
- Response and Support Services:
 - Security Incidents management.
 - Malware infections.
 - Phishing attacks.
 - Legal support.
 - Security forums.



Inteco

Instituto Nacional de Tecnologías de la Comunicación

SPAM monitoring network

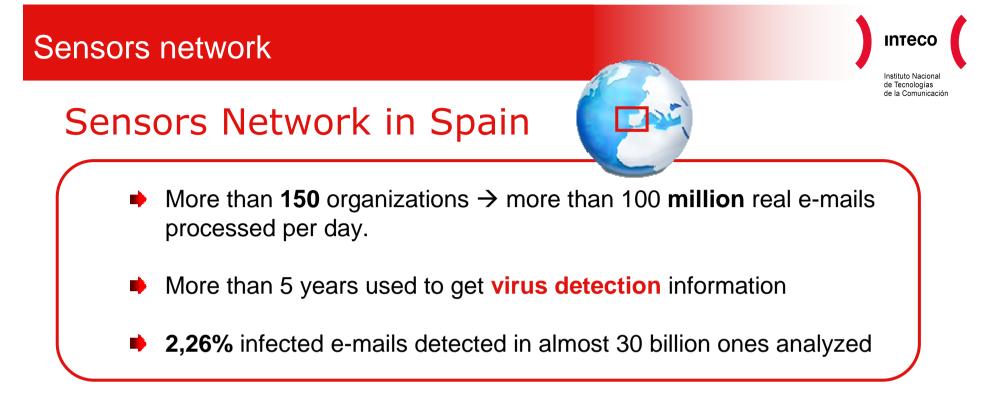


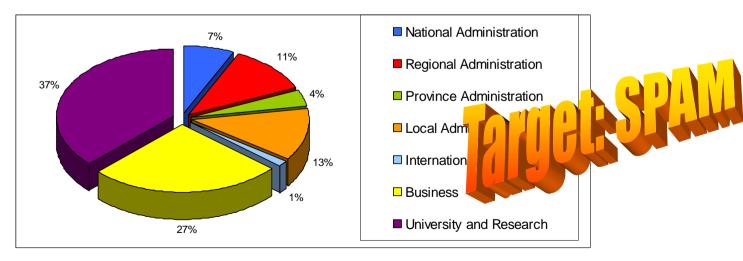
Objectives

- To obtain real-time information about SPAM to give a general view about how spam affects organizations and citizens
- To compare this information with other available sources of information on malware
- ➡ To share this information with other interested organizations

How?

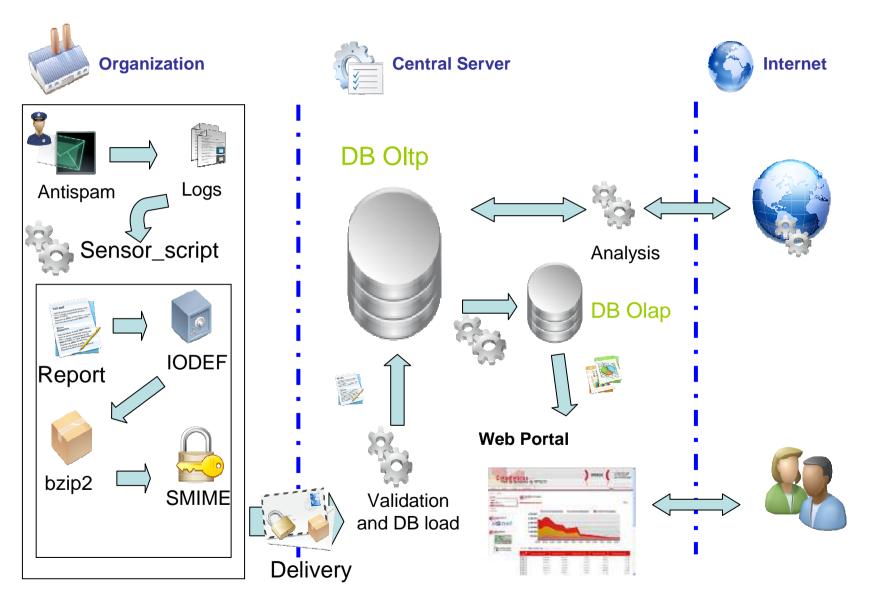




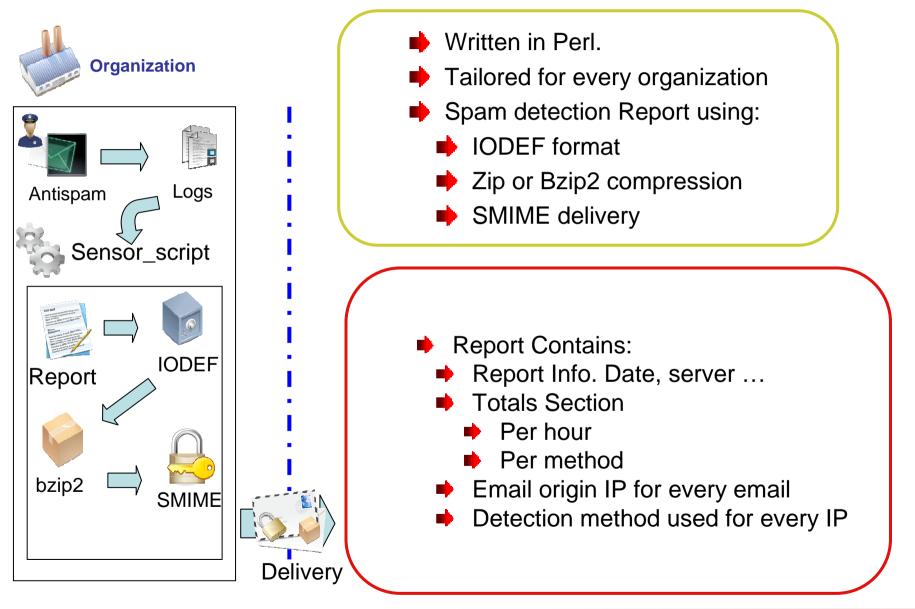


Functional Diagram











Report								
Organizacion:			Nombre	Organización				
ASN:			Número	-		Header		
Sensor:				del Sensor		ILEAUEI		
Fecha:			AAAA-MM-DDTH	H:MM:SS±UMT				
Tipo Origen:			postfix	:				
Version:			3.0					
Fecha inicio:		20	07-02-08T11:	33:48+01:00				
Fecha final:		20	07-02-08T11:	35:31+01:00				
Numero de relays	:		10					
Mensajes Procesa			37					
Spam Detectado:			29	78.38	(Summary		
Spam Pasado:			0	0.00	,	Summary		
Spam Rechazado:			29	100.00				
Spam Declarado:			0	0.00				
- Spam por Analisi	s de Conteni	.do:	0	0.00				
Spam por Politic			0	0.00				
Spam por otro me			0	0.00				
Metodo		Detectados	Rechazados	%				
Bogofilter				25	25 86	.21		
DSBL		4	4 13	.79				
					Contenido		Otros	%
2007-02-08T11	37	29	29	-1	-1	-1	-1	78.38
Relay	Procesados	Detectados	Rechazados	Declarados	Contenido	Conexion	Otros	
127.0.0.4	25	25	25	-1		-1	-1	
127.0.0.2	4	4	4	-1	-1	-1	-1	
83.113.61.243	1	0	0	-1	-1	-1	-1	
81.4.161.50	1	0	0	-1	-1	-1	-1	lps
62.42.230.12	1	0	0	-1	-1	-1	-1	
61.229.107.225	1	0	0	-1	-1	-1	-1	
218.81.159.46	1	0	0	-1	-1	-1	-1	
172.18.0.127	1	0	0	-1		-1	-1	
		•	0	-1	-1	-1	-1	
202.190.152.140	1	0	0	-	_			
	1 1	0	0	-1	-1	-1	-1	
82.194.72.78	—	0	0	-1	-1	-1	-1	
82.194.72.78 Relay	1	0	•	-1	_	-1 thods	-1	



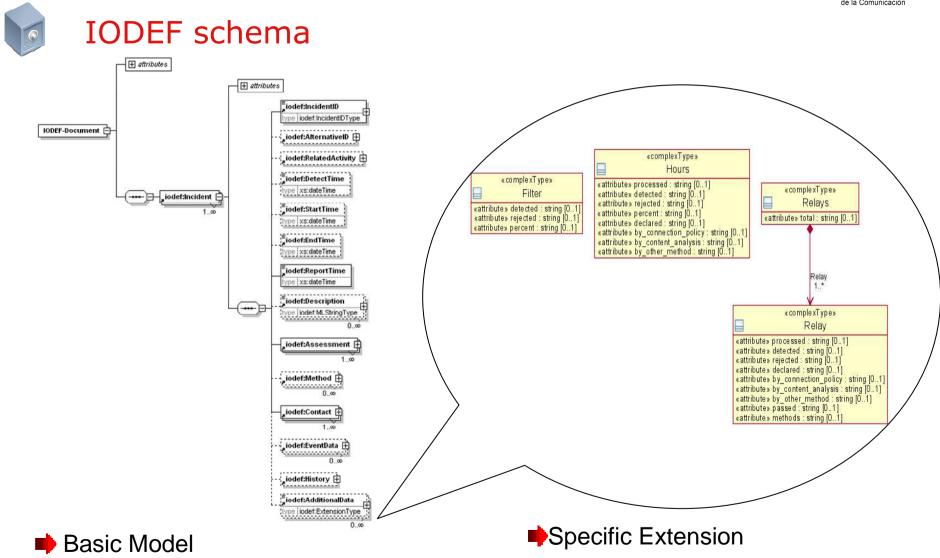
IODEF format

- IODEF (Incident Object Description Exchange Format), defines a data representation to exchange security incidents among different CSIRT.
 - XML Syntax.
- Contains security incidents information

Advantages.

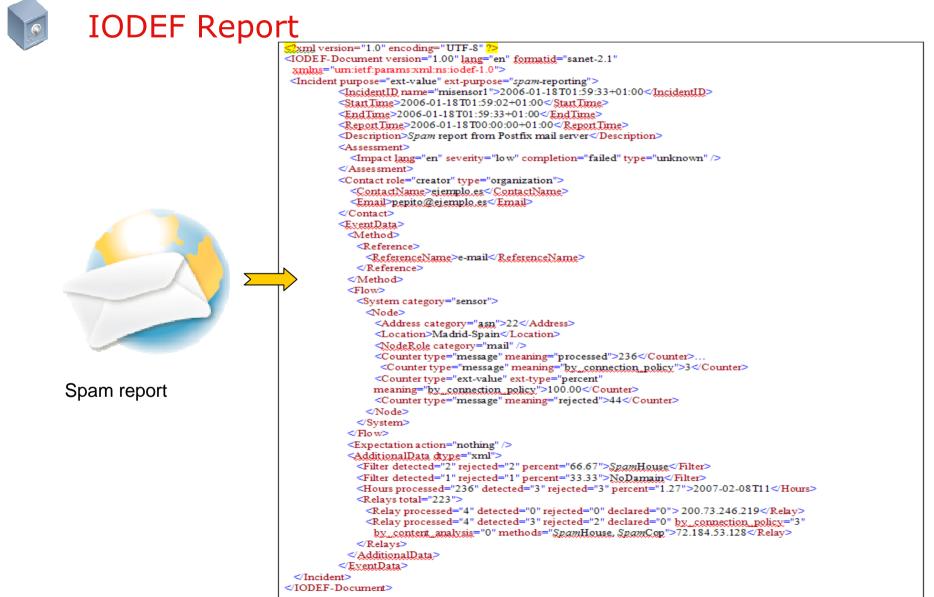
- Increased automation in incident data processing, since the resources of security analysts to parse free-form textual documents will be reduced;
- Decreased effort in standardizing similar data (even when highly structured) from different sources;
- Common format on which interoperable tools for incident handling and subsequent analysis can be built, specifically when data comes from multiple constituencies.



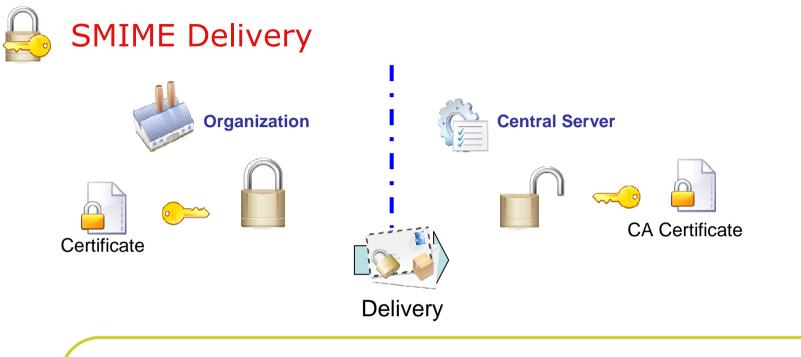


XML-IODEF spam report





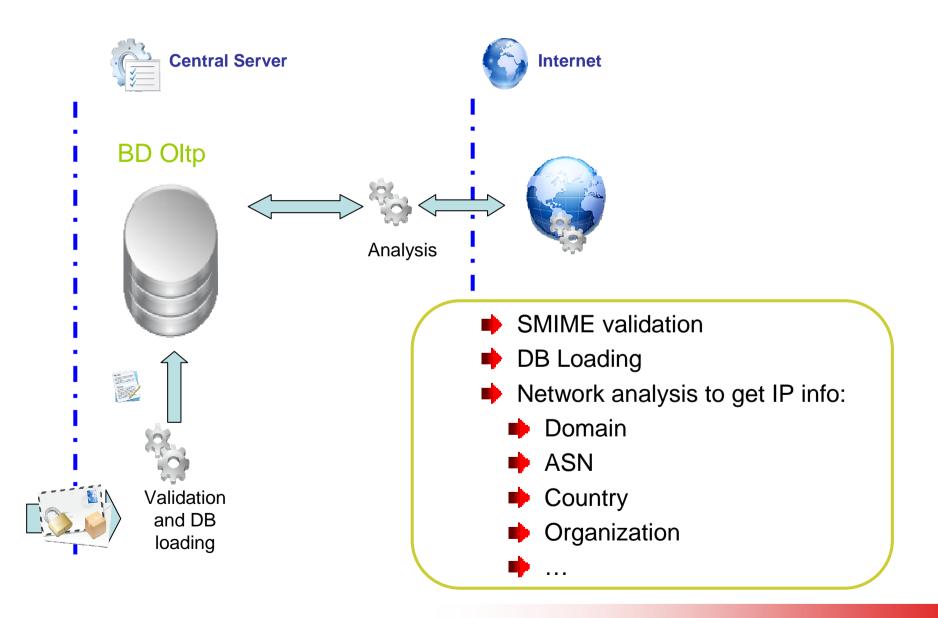




- INTECO-CERT CA certificate used to:
 - Generate one cert per organization
 - Sign every report on SMIME delivery
 - Verify digital signature on the central server reception

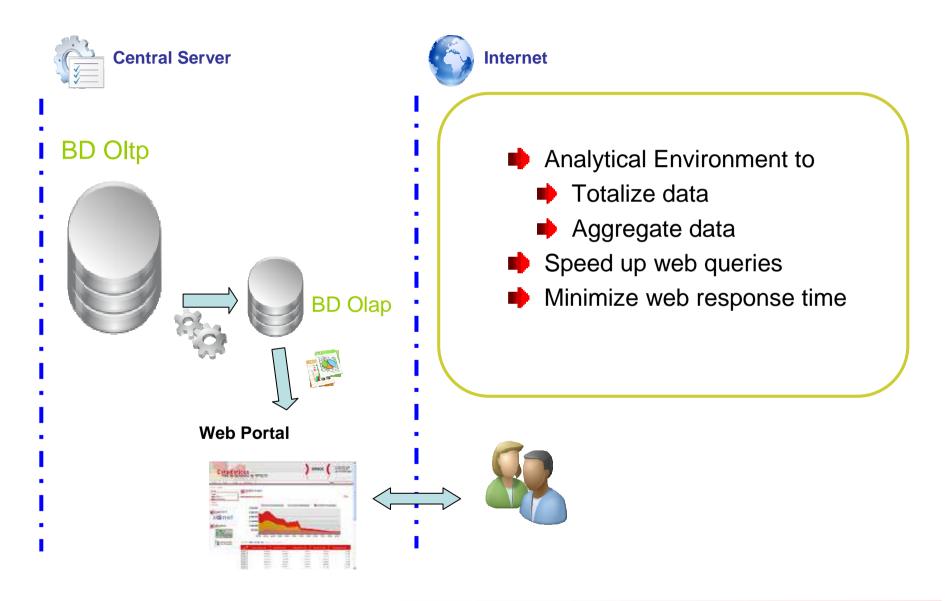
Central Server



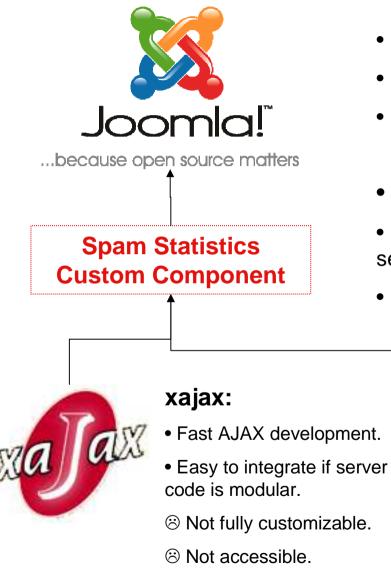


Central Server



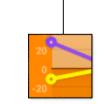


Web Components





- Powerful CMS (specially 1.5)
- Free (as in freedom) software
- Big supporting community
- Fast development (using Joomla API)
- Modular for new interface addition (web service?)
- Easily extensible (thanks to OOP)



PHP/SWF Charts

PHP/SWF:

- Eye-catching flash charts
- Totally customizable.
- PHP API for easy configuration.
- Not free, but cheap.

Web Site: https://ersi.inteco.es Por País Por Dominio Por Organización 160.000 80.000 120.000 60.000 80.000 40.000 20.000 40.000 Con sol and a so Turk Telekom 's.adsl.thnet.pl st Services Inc. JM-20040920 ^{arnet} Numbe_{rs} APNIC.AP telesp.net.br KORNET ^{cpeedy.com.ar} lbertel,com.ar virtua.com.br tol.ukrtel.net TRUENET thet het oreone.com A-20031203 sianet.co.th foldCo LLC cm.vtr.net 12.00 **Evolución de Totales Evolución de MTAs** Por ASN 36.000.000 80,000 21,000,000 60,000 360.000 270.000 18,000,000 40,000 180.000 90.000 9,000,000 20,000 9127 1922 2869 4766 4766 6147 6147 6147 6147 8134 7138 8167 8167 008-06-15 008.06.10 100806-17 008.06-15 -008-06-16 1008-06-17 2008-06-18 2008-06-12 28.06.13 108.06-14 08.06-14 2008-06-18 098.06-12 008.06-13 Por Métodos Por Horas **Mensajes Totales** 36.000.000 320.000.000 240.000.000 27.000.000 160.000.000 80.000.000 18.000.000 9.000.000 pamassassin Servicios RBL SpamHaus ccessDenied NoDomain DSBL conocido NoDNS 95% 00.00 03.00 06.00 09.00 2.00 15.00 18.00 21.00

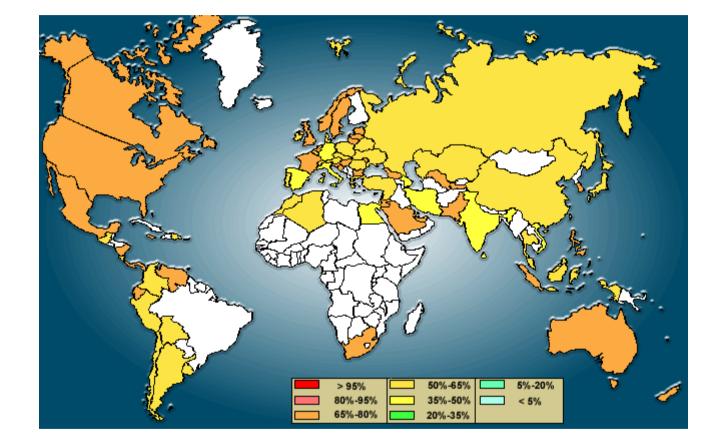
19

INTECO

Instituto Nacional de Tecnologías de la Comunicación

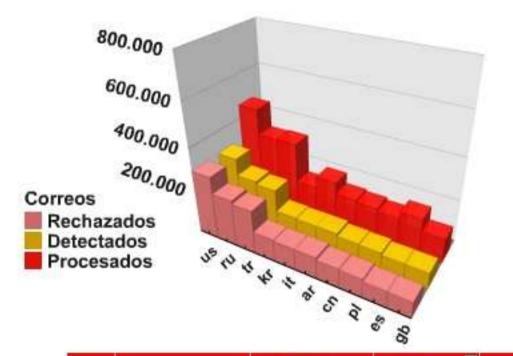
World map: SPAM by COUNTRY





Interactive bar chart: SPAM by COUNTRY





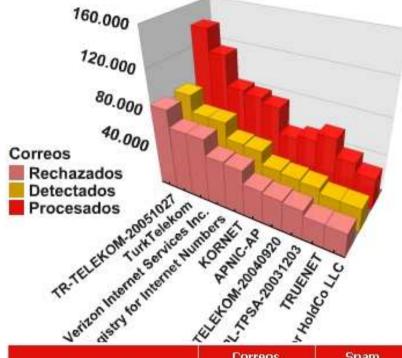
Total de Mensajes Procesados	4.056.400
Total de Spam Detectado	2.401.292
Porcentaje de Spam Detectado	59,2 %
Total de Spam Rechazado	2.401.292
Porcentaje de Spam Rechazado	59,2 %

Código	País	Correos Procesados	Spam 💌 Detectado	% Spam Detectado	Spam Rechazado	% Spam Rechazado
us	Estados Unidos de América	460.668	299.020	64,9 %	299.020	64,9 %
ru	Rusia	340.332	219.888	64,6 %	219.888	64,6 %
tr	Turquía	344.723	206,688	60,0 %	206.688	60,0 %
kr	Corea del Sur	162.292	105.668	65,1 %	105.668	65,1 %
it	Italia	214.926	102.372	47,6 %	102.372	47,6 %
ar	Argentina	163,450	101.726	62,2 %	101.726	62,2 %
cn	República Popular China	154.770	90.236	58,3 %	90.236	58,3 %
pl	Polonia	143.525	87.146	60,7 %	87.146	60,7 %
es	España	175,760	77.020	43,8 %	77.020	43,8 %
gb	Reino Unido (en desuso)	114.427	75.775	66,2 %	75.775	66,2 %

Interactive bar chart: SPAM by ORGANIZATION

Instituto Nacional de Tecnologías de la Comunicación

INTECO



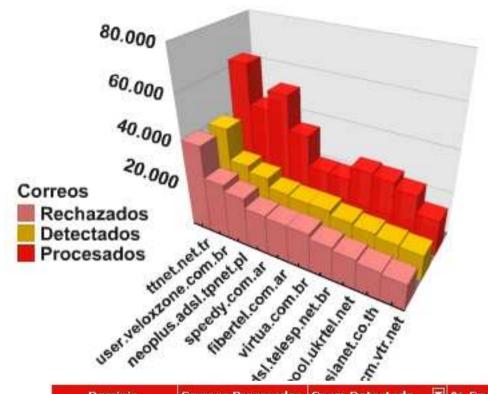
Total de Mensajes Procesados	4.060.269
Total de Spam Detectado	2,403,236
Porcentaje de Spam Detectado	59,2 %
Total de Spam Rechazado	2.403.236
Porcentaje de Spam Rechazado	59,2 %

Organización	Correos Procesados	Spam 💌 Detectado	% Spam Detectado	Spam Rechazado	% Spam Rechazado
TR-TELEKOM-20051027	140.551	85.808	61,1 %	85.808	61,1 %
TurkTelekom	118.061	67.890	57,5 %	67.890	57,5 %
Verizon Internet Services Inc.	86.487	67.775	78,4 %	67.775	78,4 %
American Registry for Internet Numbers	83.355	50,710	60,8 %	50.710	60,8 %
KORNET	78.218	49.324	63,1 %	49.324	63,1 %
APNIC-AP	50.637	34.980	69,1 %	34.980	69,1 %
TR-TELEKOM-20040920	55.095	33.126	60,1 %	33.126	60,1 %
PL-TPSA-20031203	63,340	31.214	49,3 %	31.214	49,3 %
TRUENET	44.043	25.675	58,3 %	25.675	58,3 %
Road Runner HoldCo LLC	33.901	25.468	75,1 %	25.468	75,1 %

Interactive bar chart: SPAM by DOMAIN

Instituto Nacional de Tecnologías de la Comunicación

Inteco

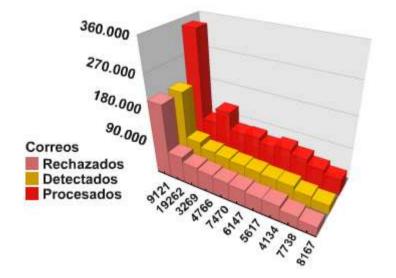


Total de Mensajes Procesados	2.569.862
Total de Spam Detectado	1.524.873
Porcentaje de Spam Detectado	59,3 %
Total de Spam Rechazado	1.524.873
Porcentaje de Spam Rechazado	59,3 %

Dominio	Correos Procesados	Spam Detectado 🛛 🖻	% Spam Detectado	Spam Rechazado	% Spam Rechazado
ttnet.net.tr	63.120	40.570	64,3 %	40.570	64,3 %
user.veloxzone.com.br	44.677	25.837	57,8 %	25.837	57,8 %
neoplus.adsl.tpnet.pl	53,467	23.003	43,0 %	23.003	43,0 %
speedy.com.ar	37,402	18.515	49,5 %	18.515	49,5 %
fibertel.com.ar	22.979	17.780	77,4 %	17.780	77,4 %
virtua.com.br	22.779	17.768	78,0 %	17.768	78,0 %
dsl.telesp.net.br	28.745	15.608	54,3 %	15.608	54,3 %
pool.ukrtel.net	27.864	14.400	51,7 %	14.400	51,7 %
revip2.asianet.co.th	24.990	13.125	52,5 %	13.125	52,5 %
cm.vtr.net	16.702	12.360	74,0 %	12.360	74,0 %

Interactive bar chart: SPAM by ASN

INTECO



Total de Mensajes Procesados	4.356.601
Total de Spam Detectado	2.571.799
Porcentaje de Spam Detectado	59,0 %
Total de Spam Rechazado	2.571.799
Porcentaje de Spam Rechazado	59,0 %

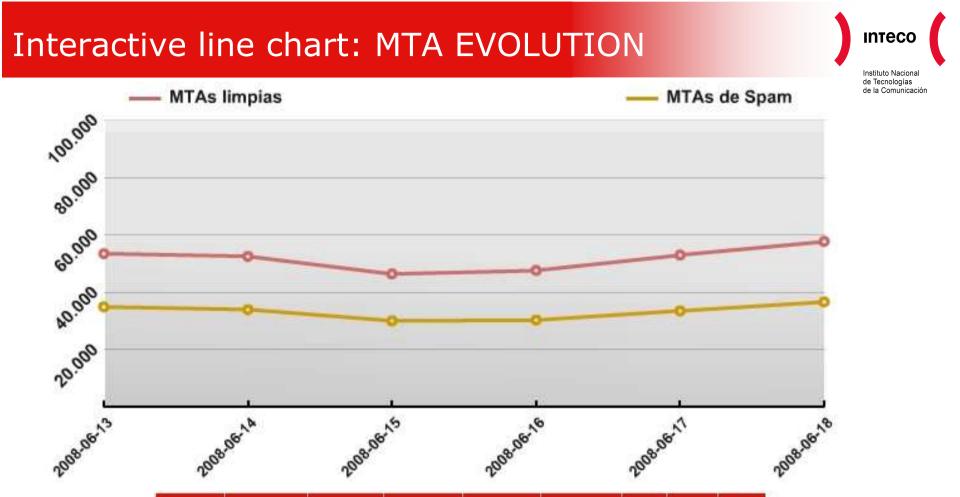
Número	Descripción	Correos Procesados	Spam 모 Detectado	% Spam Detectado	Spam Rechazado	% Spam Rechazado
9.121	TTNET TTnet Autonomous System	342.430	204.836	59,8 %	204.836	59,8 %
19.262	VZGNI-TRANSIT - Verizon Internet Services Inc.	93.915	73.627	78,4 %	73.627	78,4 %
3.269	ASN-IBSNAZ TELECOM ITALIA	136.122	59.641	43,8 %	59.641	43,8 %
4.766	KIXS-AS-KR Korea Telecom	86.385	55.136	63,8 %	55.136	63,8 %
7.470	ASIAINFO-AS-AP ASIA INFONET Co.,Ltd.	88.543	50.722	57,3 %	50.722	57,3 %
6.147	Telefonica del Peru S.A.A.	75.402	47.855	63,5 %	47.855	63,5 %
5.617	TPNET Polish Telecom_s commercial IP network	83.836	43.908	52,4 %	43.908	52,4 %
4.134	CHINANET-BACKBONE No.31, Jin-rong Street	71.717	42.910	59,8 %	42.910	59,8 %
7.738	Telecomunicacoes da Bahia S.A.	56.485	32.724	57,9 %	32.724	57,9 %
8.167	TELESC - Telecomunicacoes de Santa Catarina SA	44.040	26.269	59,6 %	26.269	59,6 %

Line chart: TOTAL EVOLUTION of the SPAM

Instituto Nacional de Tecnologías de la Comunicación

INTECO

	Correos Rechazados Correos Detectados Correos Procesado						
		<u>_</u>					
1 ⁵ 0 ^{6,06}	. 0 ^{6/01} . 0 ^{6/08} . 0	80 ⁹ 0 ^{6,10}	<u> </u>	<u></u>			
	6 6 1	6	G G G	~ ~ ~	Nº Nº a		
Tiempo 🖻	Correos Procesados	spam Detectado	6 Spam Detectado	Spam Rechazado	5 Spam Rechazado		
5 ⁵ _ 5 ⁶ 5 ⁶ Tiempo •	Correos Procesados 1 21.872.698	Spam Detectado	مُحْثَّ مِحْثَ مَحْثَ مُحْثَ مَحْثَ مَحْتَ مُحْتَ مَحْتَ مَحْ	Spam Rechazado	% Spain Rechazado		
Tiempo 2008-06-05 2008-06-06	Correos Procesados	Spam Detectado	% Spam Detectado 94,2 %	Spam Rechazado	% Span Rethazadu 93,2 %		
	21.872.698	Spam Detectado 20.612.118	% Spam Detectado	20.374.846	% Spain Rechazado		
2008-06-06	21.872.698 22.126.606	Spam Detectado 20.612.118 20.885.555	% Spam Detectado 94,2 % 94,4 %	20.374.846 20.645.890	% Spain Rechazauo 93,2 % 93,3 %		
2008-06-06 2008-06-07	21.872.698 22.126.606 18.709.085	Spam Detectado 20.612.118 20.885.555 17.718.849	% Spam Detectado 94,2 % 94,4 % 94,7 %	Spam Rechazado 20.374.846 20.645.890 17.560.832	% Span Rechazado 93,2 % 93,3 % 93,9 %		
2008-06-06 2008-06-07 2008-06-08	Correos Procesados S 21.872.698 22.126.606 18.709.085 17.100.806	Spam Detectado 20.612.118 20.885.555 17.718.849 16.249.918	% Spam Detectado 94,2 % 94,2 % 94,4 % 94,7 % 94,7 % 95,0 % 95,0 %	Spam Rechazado 20.374.846 20.645.890 17.560.832 16.112.502	% Spall Rethazado 93,2 % 93,3 % 93,9 % 94,2 %		
2008-06-06 2008-06-07 2008-06-08 2008-06-09	Correos Procesados S 21.872.698 22.126.606 18.709.085 17.100.806 20.094.968 20.094.968	Spam Detectado 20.612.118 20.885.555 17,718.849 16.249.918 18.833.842	% Spam Detectado 94,2 % 94,4 % 94,4 % 94,7 % 94,7 % 95,0 % 93,7 %	Spam Rechazado 20.374.846 20.645.890 17.560.832 16.112.502 18.632.126	% Spall Rethazado 93,2 % 93,3 % 93,9 % 94,2 % 92,7 %		
2008-06-06 2008-06-07 2008-06-08 2008-06-09 2008-06-10	Correos Procesados N 21.872.698 22.126.606 18.709.085 17.100.806 20.094.968 20.402.728	Spam Detectado 20.612.118 20.885.555 17.718.849 16.249.918 18.833.842 19.159.310	% Spam Detectado 94,2 % 94,4 % 94,7 % 95,0 % 93,7 % 93,9 %	Spam Rechazado 20.374.846 20.645.890 17.560.832 16.112.502 18.632.126 18.959.098	% Span Rethazado 93,2 % 93,3 % 93,9 % 94,2 % 92,7 % 92,9 %		
2008-06-06 2008-06-07 2008-06-08 2008-06-09 2008-06-10 2008-06-11	Correos Procesados S 21.872.698 22.126.606 18.709.085 17.100.806 20.094.968 20.402.728 28.858.352 28.858.352	Spam Detectado 20.612.118 20.885.555 17.718.849 16.249.918 18.833.842 19.159.310 27.629.027	% Spam Detectado 94,2 % 94,4 % 94,7 % 95,0 % 93,7 % 93,9 % 95,7 %	Spam Rechazado 20.374.846 20.645.890 17.560.832 16.112.502 18.632.126 18.959.098 27.364.198	% Spall Retriazatio 93,2 % 93,3 % 93,3 % 93,9 % 94,2 % 92,7 % 92,7 % 92,9 % 94,8 %		
2008-06-06 2008-06-07 2008-06-08 2008-06-09 2008-06-10 2008-06-11 2008-06-12	Correos Procesados S 21.872.698 22.126.606 18.709.085 17.100.806 20.094.968 20.094.968 20.402.728 28.858.352 31.703.525 31.703.525	Spam Detectado 20.612.118 20.885.555 17.718.849 16.249.918 18.833.842 19.159.310 27.629.027 30.411.735	% Spam Detectado 94,2 % 94,4 % 94,7 % 95,0 % 93,7 % 93,9 % 95,7 % 95,9 %	Spam Rechazado 20.374.846 20.645.890 17.560.832 16.112.502 18.632.126 18.959.098 27.364.198 30.156.846	% Spall Retriazatio 93,2 % 93,3 % 93,3 % 93,9 % 94,2 % 92,7 % 92,7 % 92,9 % 94,8 % 95,1 % 95,1 %		
2008-06-06 2008-06-07 2008-06-09 2008-06-09 2008-06-10 2008-06-11 2008-06-12 2008-06-13	Correos Procesados S 21.872.698 22.126.606 18.709.085 17.100.806 20.094.968 20.402.728 28.858.352 31.703.525 26.676.115 26.676.115	Spam Detectado 20.612.118 20.885.555 17.718.849 16.249.918 18.833.842 19.159.310 27.629.027 30.411.735 25.443.859	% Spam Detectado 94,2 % 94,4 % 94,7 % 95,0 % 93,7 % 93,9 % 95,9 % 95,9 % 95,4 %	Spam Rechazado 20.374.846 20.645.890 17.560.832 16.112.502 18.632.126 18.959.098 27.364.198 30.156.846 25.203.802	% Spall Retriazatio 93,2 % 93,3 % 93,3 % 93,9 % 94,2 % 92,7 % 92,7 % 92,9 % 94,8 % 95,1 % 94,5 %		
2008-06-06 2008-06-07 2008-06-09 2008-06-09 2008-06-10 2008-06-11 2008-06-12 2008-06-13 2008-06-14	Correos Procesados S 21.872.698 22.126.606 18.709.085 17.100.806 20.094.968 20.402.728 28.858.352 31.703.525 26.676.115 19.075.525	Spam Detectado 20.612.118 20.885.555 17.718.849 16.249.918 18.833.842 19.159.310 27.629.027 30.411.735 25.443.859 18.202.263	% Spam Detectado 94,2 % 94,4 % 94,7 % 95,0 % 93,7 % 93,9 % 95,7 % 95,9 % 95,9 % 95,4 %	Spam Rechazado 20.374.846 20.645.890 17.560.832 16.112.502 18.632.126 18.959.098 27.364.198 30.156.846 25.203.802 18.000.330	% Spall Rethazado 93,2 % 93,3 % 93,3 % 93,9 % 94,2 % 92,7 % 92,7 % 92,9 % 94,8 % 95,1 % 94,5 % 94,4 % 94,4 %		
2008-06-06 2008-06-07 2008-06-09 2008-06-10 2008-06-11 2008-06-12 2008-06-13 2008-06-14 2008-06-15	Correos Procesados S 21.872.698 22.126.606 18.709.085 17.100.806 20.094.968 20.402.728 21.873.525 31.703.525 26.676.115 19.075.525 25.889.555 25.889.555	Spam Detectado 20.612.118 20.885.555 17.718.849 16.249.918 18.833.842 19.159.310 27.629.027 30.411.735 25.443.859 18.202.263 25.008.162	% Spam Detectado 94,2 % 94,4 % 94,7 % 95,0 % 93,7 % 93,9 % 95,7 % 95,9 % 95,9 % 95,4 % 95,4 % 95,6 %	Spam Rechazado 20.374.846 20.645.890 17.560.832 16.112.502 18.632.126 18.959,098 27.364.198 30.156.846 25.203.802 18.000.330 24.843.303	% Spall Retriazado 93,2 % 93,3 % 93,3 % 93,9 % 94,2 % 92,7 % 92,7 % 92,9 % 94,8 % 95,1 % 94,5 % 94,4 % 96,0 %		



Tiempo	Correos Procesados	Spam Detectado	% Spam Detectado	Spam Rechazado	% Spam Rechazado	MTAs	MTAs Spam	% MTAs Spam
2008-06-13	254,492	158,805	62,4 %	158,805	62,4 %	53,280	34.767	65,3 %
2008-06-14	256.860	154.671	60,2 %	154.671	60,2 %	52.322	33.809	64,6 %
2008-06-15	230.297	141.261	61,3 %	141.261	61,3 %	46.223	29.887	64,7 %
2008-06-16	219.677	125.764	57,2 %	125.764	57,2 %	47.423	30.173	63,6 %
2008-06-17	270,394	150.751	55,8 %	150.751	55,8 %	52,806	33,362	63,2 %
2008-06-18	300.111	172.816	57,6 %	172.816	57,6 %	57.513	36.491	63,4 %

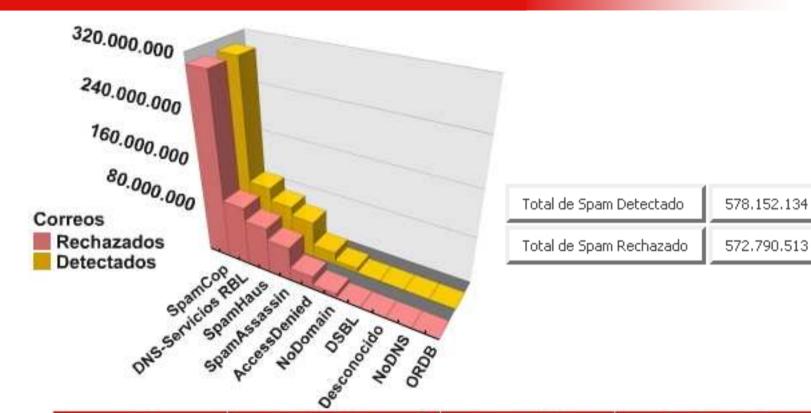
Interactive area chart: SPAM by HOUR





Hora 🖻	Correos Procesados	Spam Detectado	% Spam Detectado	Spam Rechazado	% Spam Rechazado
00:00	18.538.374	17.553.409	94,7 %	17.385.318	93,8 %
01:00	18.170.868	17.247.018	94,9 %	17.097.284	94,1 %
02:00	17.988.682	17.031.481	94,7 %	16.888.380	93,9 %
03:00	18.529.396	17.617.825	95,1 %	17.467.691	94,3 %
04:00	18.497.268	17.549.696	94,9 %	17.397.518	94,1 %
05:00	18.243.861	17.314.285	94,9 %	17.178.513	94,2 %
06:00	18.269.149	17.248.008	94,4 %	17.101.794	93,6 %
07:00	20.160.680	19.064.669	94,6 %	18.895.489	93,7 %
08:00	22.609.767	21,293,329	94,2 %	21,089,033	.93,3 %
09:00	24.803.888	23.265.370	93,8 %	23.022.454	92,8 %
10:00	26.626.462	24.903.879	93,5 %	24.657.292	92,6 %
11:00	26.931.348	25.167.275	93,4 %	24.922,480	92,5 %
12:00	28.090.338	26.251.706	93,5 %	25.957.100	92,4 %
13:00	29,689,510	27.874.704	93,9 %	27.615.997	93,0 %

Interactive bar chart: SPAM by METHOD



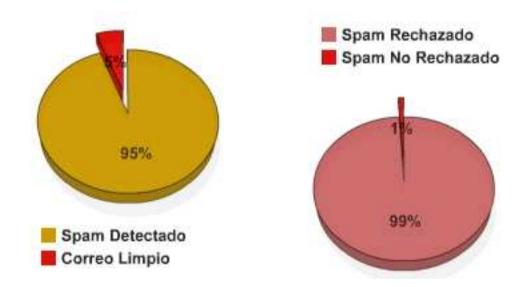
Método	Spam Detectado 🗵	Spam Rechazado	Número de Sensores
SpamCop 🛈	303,998,635	303.998.635	14
DNS-Servicios RBL	101.021.293	101.021.293	11
SpamHaus	78,718,713	78,718,713	11
SpamAssassin	63.941.694	58,580,073	11
AccessDenied	22:078.833	22.078.833	11.
NoDomain	7.799.976	7.799.976	11
DSBL 🛈	422.250	422,250	11
Desconocido	167.646	167.646	11
NoDNS	3.093	3.093	3

INTECO

Instituto Nacional de Tecnologías de la Comunicación

Interactive pie chart: SPAM TOTALS

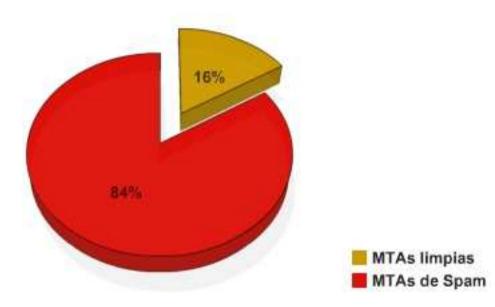




Total de Mensajes Procesados	611.426.106
Total de Spam Detectado	578.152.134
Porcentaje de Spam Detectado	94,6 %
Total de Spam Rechazado	572.790.513
Porcentaje de Spam Rechazado	99,1 %

Interactive pie chart: MTA TOTALS





Total de MTAs	2.798.339
Total de MTAs de Spam	2.351.856
Porcentaje de MTAs de Spam	84,0 %

Problems found



Client side

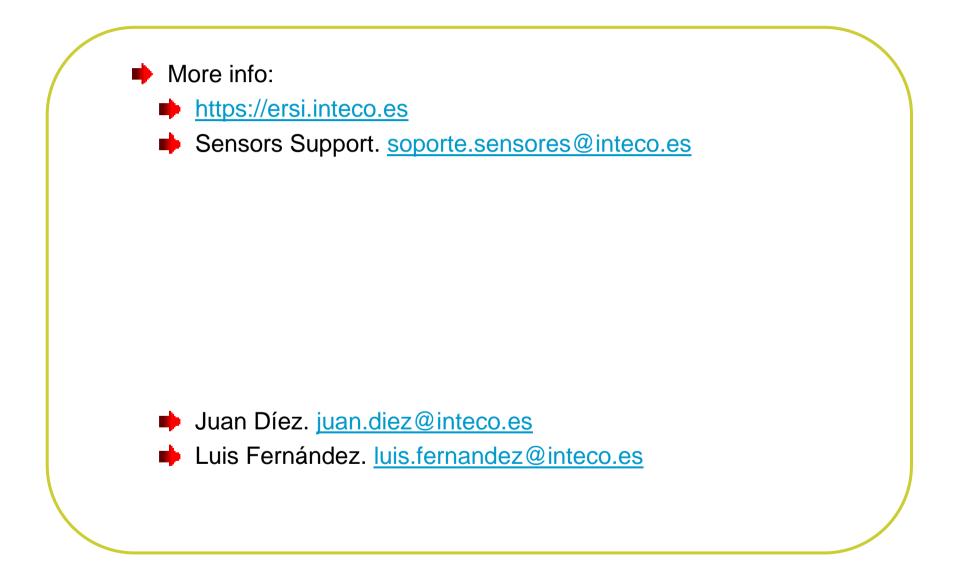
- Tailored for each organization
 - Email infrastructure changes.
 - Anti-SPAM products changes
 - Anti-SPAM versions changes
 - Anti-SPAM Filter changes

Server side

- Huge amount of input data. Sampling.
- IP information changes. Ip resolution very often.
- Whois services response differences (RIPE, ARIN, APNIC..)

Questions?







INTECO



Instituto Nacional de Tecnologías de la Comunicación

www.inteco.es