
iOS sysdiagnose analysis Repurposing an Apple feature for forensics





How do you analyse the integrity of an iOS device WITHOUT jailbreaking it?



sysdiagnose

Profiles and logs which developers use to provide bug-related information to Apple. They contain interesting information, reproducible test cases, and other useful data for investigating and diagnosing reported issues.







Emilien Le Jamtel FR DevSecOps Head of Sector at CERT-EU





#FirstCON23

Aaron Kaplan

Likes communities and genuinely cool ideas. Works with →



David Durvaux

Situation Awareness Head of Sector at European Commission







- Problem statement
- Introduction to Apple Sysdiagnose
- Our framework
- Demo
- Future







35TH ANNUAL FIRST

CONFERENCE

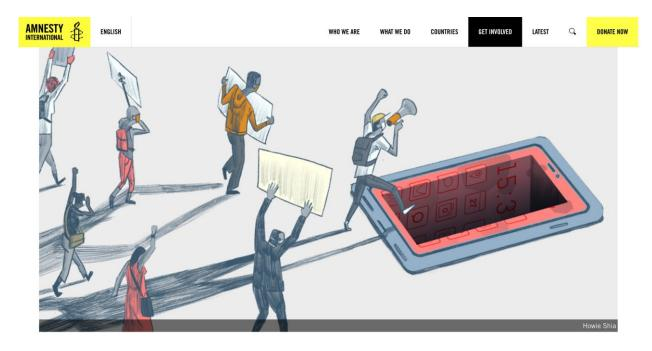
JUNE 4-9,2023

EAL

Problem statement



Why perform device analysis?





A copy of this report is available for download here.

#FirstCON23

Introduction

NSO Group claims that its Pegasus spyware is only used to "investigate terrorism and crime" and "leaves no traces whatsoever". This Forensic Methodology Report shows that neither of these statements are true. This report accompanies the release of the Pegasus Project, a collaborative investigation that involves more than 80 journalists from 17 media organizations in 10 countries coordinated by Forbidden Stories with technical support of Amnesty International's Security Lab.[1]

July 18, 2021

Recently added

Myanmar: Urgent need to suspend aviation fuel as air strikes wreak havoc

China: Heavy prison sentences for human rights activists 'disgraceful'

Morocco: Journalist faces three years in jail for Facebook post

Viet Nam: Independent journalist Nguven Lan Thang facing up to 12

Google finds more Android, iOS zero-days used to install spyware

By Sergiu Gatlan

March 29, 2023 🕜 08:00 AM 📃 0

n



Google's Threat Analysis Group (TAG) discovered several exploit chains using Android, iOS, and Chrome zero-day and n-day vulnerabilities to install commercial spyware and malicious apps on targets' devices.

The attackers targeted iOS and Android users with separate exploit chains as part of a first campaign spotted in November 2022.

Let's zoom into the Amnesty report

10. MOBILE DEVICES, SECURITY AND AUDITABILITY

Much of the targeting outlined in this report involves Pegasus attacks targeting iOS devices. It is important to note that this does not necessarily reflect the relative security of iOS devices compared to Android devices, or other operating systems and phone manufacturers.

In Amnesty International's experience there are significantly more forensic traces accessible to investigators on Apple iOS devices than on-stock Android devices, therefore our methodology is focused on the former. As a result, most recent cases of confirmed Pegasus infections have involved iPhones.

This and all previous investigations demonstrate how attacks against mobile devices are a significant threat to civil society globally. The difficulty to not only prevent, but posthumously detect attacks is the result of an unsustainable asymmetry between the capabilities readily available to attackers and the inadequate protections that individuals at risk enjoy.

While iOS devices provide at least some useful diagnostics, historical records are scarce and easily tampered with. Other devices provide little to no help conducting consensual forensics analysis. Although much can be done to improve the security posture of mobile devices and mitigate the risks of attacks such as those documented in this report, even more could be achieved by improving the ability for device technical experts to perform regular checks of the system's integrity.

Therefore, Amnesty International strongly encourages device vendors devices more auditable, without of course sacrificing any securit Platform developers and phone manufacturers should rether understand the challenges faced by HRDs.



#FirstCON23

- Relies on available artifacts
- Comes with a tool: Mobile Verification Toolkit (MVT)
- MVT for iOS:
 - Filesystem Dump: might have an impact on artifacts
 - iTunes Backup



Why this approach?

- Started before Pegasus
- Corporate policies forbid us to access personal user data
- Sysdiagnose is extensive, but relies on binaries from the device
- We want a generic approach (be IoC agnostic)
- We consider jailbreaking as the last resort option
 - How much can you trust a device after a jailbreak?
 - How much do you trust exploits provided by 3rd parties / a blackbox on corporate devices?



#HIN5TCON23



Forensically sound?

- Is sysdiagnose forensically sound?
 - Probably not ...
- What about commercial tools?
 - They usually rely on exploits...
 - How much can you consider it to be forensically safe?
 - How much do you trust the device afterwards?
 - Note: we don't take any position here!
 We are merely posing questions. It's up to you to decide based on your needs!

In our views, this is a complementary approach to commercial tools.



#FIR51C0N23



MVT vs this project

Mobile Verification Toolkit

- Supports Android & iOS
- Relies on backups for iOS
- Runs several modules to extract information
- Can ingest STIX2 IOCs to identify traces of compromise
- Has access to private user data

This project

- Only relies on Apple's sysdiagnose (gives an overview of devices' internals)
- Is IOC / detection rules agnostic
- Tries to mimic Volatility but for sysdiagnose of iOS devices
- Very easy to extend
- Consider it a **framework**





#Fix5rCON23



Introduction to Apple sysdiagnose





man sysdiagnose (on macOS)

DESCRIPTION:

sysdiagnose gathers system diagnostic information helpful in investigating system performance issues.

A great deal of information is harvested, spanning system state and configuration. The data is stored /var/tmp directory. sysdiagnose needs to be run as root. To cancel an in-flight sysdiagnose triggered via command line interface, press Ctrl-\. sysdiagnose is automatically triggered when the following key chord is pressed: Control-Option-Command-Shift-Period. WHAT sysdiagnose COLLECTS:

- A spindump of the system
- Several seconds of fs_usage ouput
- Several seconds of top output
- Data about kernel zones
- Status of loaded kernel extensions
- Resident memory usage of user processes
- Recent system logs
- A System Profiler report
- Recent crash reports

- Disk usage information
- I/O Kit registry information
- Network status
- If a specific process is supplied as an argument, will collect:
 - A list of malloc-allocated buffers in the process's heap
 - Data about unreferenced malloc buffers in the process's memory
 - Data about the virtual memory regions allocated in the process





Generating sysdiagnose logs

- Simultaneously **press** and **release** both volume buttons + the Side (or Top) button for 250 milliseconds.
 - Holding too long (>1s) will lock the device instead.
- Wait 10 mins
- Go to Settings.app > Privacy > Analytics & Improvements > Analytics Data
- Locate the sysdiagnose file sysdiagnose_{date}_{time}.tgz

K Search 📶 🤶	13:33	70% 🔳
Analytics	Data	
stacks+Weather-2	019-03-31-07	72730.ips >
stacks+Weather-2	019-04-26-2	20511.ips >
stacks+Weather-2	019-05-26-0	85613.ips >
stacks+Weather-2	019-05-28-0	65237.ips >
stacks+Weather-2	019-05-29-2	21334.ips >
stacks+Weather-2	019-06-02-2	21923.ips >
stacks+Weather-2	019-06-27-2	22302.ips >
sysdiagnose_2019	.06.28_13-29-	-42+02 >
ThermostatV2.wak	eups_resourc	e-2018 >



#FirstCON23

See: https://download.developer.apple.com/iOS/iOS_Logs/sysdiagnose_Logging_Instructions.pdf



Retrieving sysdiagnose logs

- Standard Apple mechanisms:
 - AirDrop

. . .

- Save to "Files" (can be iCloud)
- •

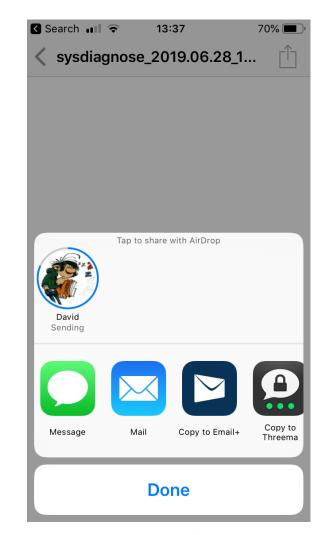
CERT-EU

#FirstCON23

- iTunes Sync (now: via Finder)
- libimobiledevice: *idevicecrashreport* command
- 3rd party tools

. . .

- Magnet Forensics
- Cellebrite
- Elcomsoft iOS forensic toolkit





Sysdiagnose content

- Results of commands run on the device to create a status overview: running processes, mounted partitions...
- Copy of key preferences files (plist)
- Network configuration & history
- Information on hardware health
- Log files
- Device diagnostic
- Usage overview

CERT-FII

#FirstCON23

. . .



Contents of sysdiagnose dumps

- Results are stored in many different formats
 - ASCII text
 - CSV text
 - GZIP files
 - SQLite
 - Unicode
 - Plist (text and binary)
- Timestamps aren't uniform
 - Mac Epoc
 - Unix Epoc

. . .





Sysdiagnose structure

Results of commands



#FirstCON23

./logs : device logs including Power Logs

./Preferences: device preferences

./summaries: extract from Power Logs

./system_logs.logarchive: system logs

./WiFi: Network and Bluetooth informations

many other info :)

35th ANNUAL FIRST CONFERENCE | EMPOWERING COMMUNITIES

European

Commission

crashes_and_spins errors ioreg libtrace Image: Personalization Preferences ▼ 🗃 RunningBoard __RunningBoard_state.log RunningBoard_state.log summaries system_logs.logarchive TimezoneDB ▶ WiFi ≟ ._tailspin-info.txt apfs_stats.txt ckksctl_status.txt codecctl.txt = disks.txt ≝ error_log.txt fileproviderctl.log fileproviderctl_check.log fileproviderctl_dump.log 🕒 hidutil.plist hpmDiagnose.txt kbdebug.txt Iaunchctl-dumpstate.txt E launchctl-list-0.txt Iaunchctl-print-system.txt Isaw.csstoredump microstackshots ≝ mount.txt night-shift.log oslog_archive_error.log otctl_status.txt pcsstatus.txt = ps.txt ps_thread.txt T README.txt remotectl_dumpstate.txt security-sysdiagnose.txt smcDiagnose.txt ≟ spindump-nosymbols.tr

swcutil_show.txt

sysdiagnose.log

tailspin-info.tx

sysdiagnose_2023.05.23_21-41-36+0200_iPhone-

ASPSnapshots
 brctl

Let's have

		● ● ● □ □ □ □ □ □ □ □ □ □ □ □ □ □ □ □ □ □ □	!S	preferences.plist	₹ ≡ 1 🖽
have a	()()K	preferences No Selection			
		Кеу		Type Value	
		√ Root		Dictionary (6 items)	
	B Browser for SQLite - /Users/daviddurvaux/worksp			31	DB6-7AE3-4E3D-8E8C-894C9DDED8FC
	Rew Database Gopen Database GWrite Changes				
		as Execute SQL		Edit Database Cell	
	Table: PLProcessMonitorAgent_EventPoint_ProcessExit	🖸 🗟 🗯 🗞 🔥 »			
	ID timestamp PID ProcessName	ReasonCode	1 8661		
	Filter Filter Fil. Filter	Filter		-	
• • • system_logs.logarchive 127.159 messages	🔄 🗞 🗭 🚺 🖞 Reveal Activities Clear Reload Info Share	Q Search			
All Messages Errors and Faults					
Type Date & Time 09:41:11.966073+0	Process Message Com.apple.kvs.cachedObjectForKey" as				
• 2023-05-19 09:41:11.970695+4	com.appl/ Getting object for key <(<mask.hash: 'db8u3zgj<="" td=""><td>]F9WYEkWh3svTWA=='>)> in sto</td><td>re <(com.apple.sb</td><td></td><td></td></mask.hash:>]F9WYEkWh3svTWA=='>)> in sto	re <(com.apple.sb		
• 2023-05-19 09:41:11.970719+4	com.appl Found cached object for key <(<mask.hash: 'db8<="" td=""><td>3u3zgJF9WYEkWh3svTWA=='>)> i</td><td>n store <(com.app</td><td></td><td></td></mask.hash:>	3u3zgJF9WYEkWh3svTWA=='>)> i	n store <(com.app		
02023-05-19 09:41:11.970819+4	com.appl Returning object (from cache) for key <(<mask.< td=""><td>hash: 'Db8u3zgJF9WYEkWh3svT</td><td>WA=='>)> = <(<mas< td=""><td>e: 4 character(s)</td><td></td></mas<></td></mask.<>	hash: 'Db8u3zgJF9WYEkWh3svT	WA=='>)> = <(<mas< td=""><td>e: 4 character(s)</td><td></td></mas<>	e: 4 character(s)	
2023-05-19 09:41:11.970909+6	com.appl Dropping "com.apple.kvs.cachedObjectForKey" as	s it isn't used in any trans	form (not in the	Remote	
2023-05-19 09:41:11.972794+6	com.appl views with no backup: AccessoryPairing AppleTV	/ CreditCards HomeKit OtherS	yncable PCS-Shari		ommCenter (ip3)
2023-05-19 09:41:11.973138+6	com.appl captured 4328 bytes of KVS data				ommcenter (ip3)
2023-05-19 09:41:11.987809+6	CommCent State dump complete			al Current Database	
2023-05-19 09:41:11.997366+6	CommCent Failed to get contents of PersonalWallet at co	om.apple.commcenter.device_s	pecific_nobackup		
2023-05-19 09:41:11.997462+6	CommCent / #I Configuration identifier: <private></private>			Last m	
2023-05-19 09:41:11.997467+6	CommCent #I Path controller enabled: true				
0 2023-05-19 09:41:11.998250+4	CommCent Loading all configurations			-	
2023-05-19 09:41:11.998682+0	CommCent: #I Found 1 commcenter NE configs on disk				
2023-05-19 09:41:11.999454+4	CommCent: #I No current cells found				
Showing: Last 5 Minutes					
 Subsystem: Category: Details					
				DB Schema Remote	
				UTF-8	European Commission



#FirstCON23

Challenges with manual analysis

- Most files can be analysed with standard tools to read CSV, Plist, SQLite files...
- But information is spread across many different files
 - Analysts need to know all and not forget one
- The structure is relatively self-explanatory
 - Analysts need to be familiar with iOS artifacts
- Manual analysis is a tedious process





Our framework, Architecture

#FirstCON23

ANNUAL

CONFERENCE



Our framework

• FOSS-licenced, under the European Union Public License (EUPL) <u>https://github.com/EC-DIGIT-CSIRC/sysdiagnose</u>

• Feel free to

#FirstCON23

CERT-EU

• Use it

. . .

- Extend it
- Propose changes

open source



Our philosophy

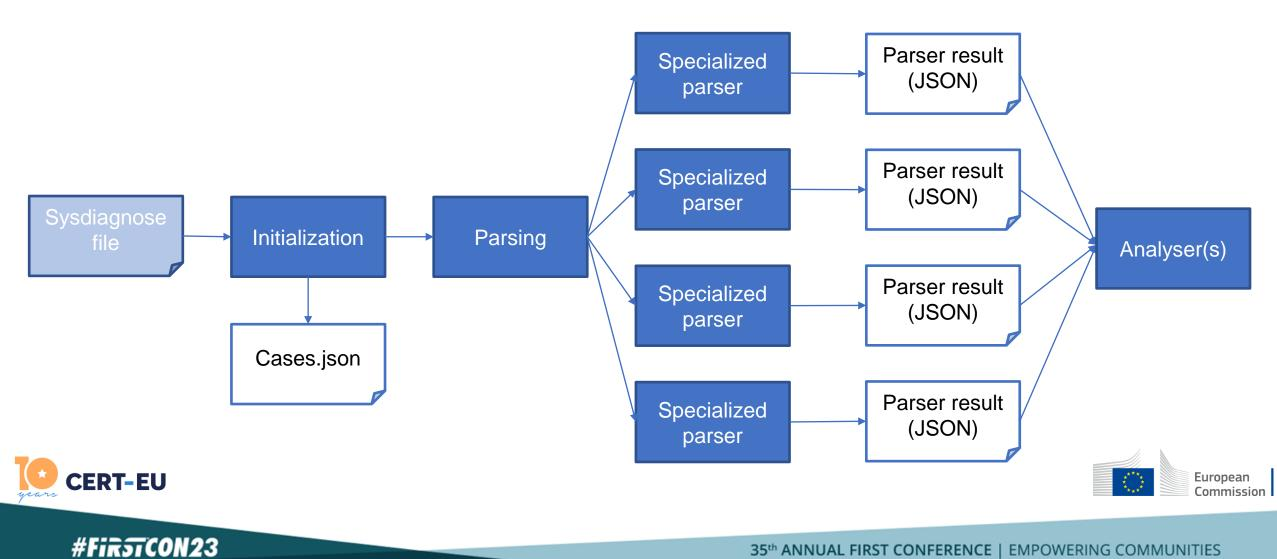
- Keep every code block as simple as possible (KISS)
- Every analyser and parser can run independently from the others
 - Can be used as standalone tools
 - Some offer goodies
- A parser takes one artifact from the sysdiagnose directory and produces JSON output
 - A parser is not trying to provide any analysis at this stage
- An analyser relies on the JSON provided by parsers to create a relevant output
 - Analysers are independent of the sysdiagnose dump structure
 - Typical analysers: export timestamps and build a timeline



#FirstC0N23



Processing workflow



Current Developments- iOS16

Type of module	Count	
Parsers		25
Analysers		4
• Timeliner (\rightarrow goes to timesketch)		
 Wifi Geolocation KML 		
 Wifi Geolocation GPX 		
Application UUID		





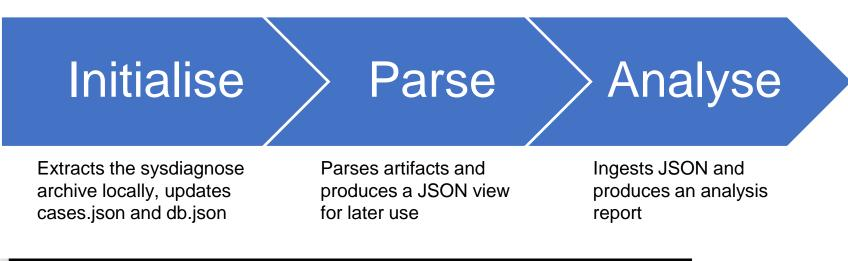
Usage

- 1. initialyze.py
 - **Extracts** the archive and produces a per case JSON
 - Feeds the information into **cases.json**
- 2. parsing.py
 - Calls selected (or all) parsers
 - Parsers' results are stored in ./parsed_data/* JSON files
- 3. analyse.py
 - Calls selected (or all) analysers
 - Uses the results of parsers to produce an analysis output





Demo



> python3 initialyze.py file ../sysdiagnose-data/sysdiagnose-files/i0S16/sysdiag nose_2023.05.15--ROGUE-WIFI.tar.gz 89b21be917af40c6df6670283a501bc33978f21056a54fbfbf80d83112e6e42d

> python3 parsing.py parse sysdiagnose-wifisecurity 3

> python3 analyse.py analyse sysdiagnose-timeliner 3







How to make your own parser?

Parsers required variables:

<pre># definition for parsing.py script#</pre>	
<pre>parser_description = "Parsing WiFi Security logs"</pre>	→ Free
<pre>parser_input = "wifisecurity"</pre>	\rightarrow File
<pre>parser_call = "get_wifi_security_log"</pre>	\rightarrow Fund

→ Free text description
 → File to parse as defined into case JSON
 → Function to call and that returns a JSON

- parser_input corresponds to an entry into ./data/<case id>.json
 - If required file not defined there, can be added into parsing.py
- Function defined in **parser_call** is expected to:
 - Be given a path to a file to parse as 1st argument
 - iOS version as an int (optional 2nd argument)
 - Returns a valid JSON object





How to make your own analyser?

Analysers required variables:



- The function defined in the var `**analyser_call`** expects:
 - a path directory with JSON generated by the parsers (argument #1)
 - a path to a file to save result (argument #2)
- Outputs format depends on analyser goals





Demo





35TH ANNUAL

FIRST CONFERENCE

MONTRÉAL

JUNE 4-9,2023

Demo

CERT-EU

#FirstCON23

rears





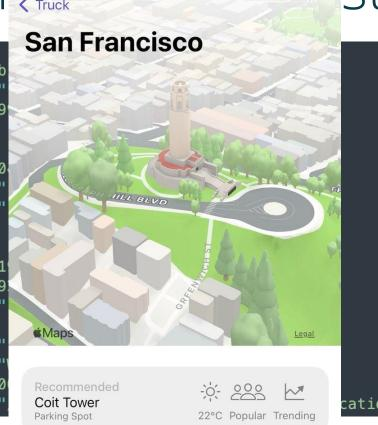




years CERT-EU

Der < Truck

"536": { "USER": "mob "UID": "501' "PRSNA": "19 "PID": 536, "PPID": 1, "F": "400400 "CPU": "0.0" "MEM": "0.5" "PRI": "4". "NI": "0", "VSZ": "4081 "RSS": "1859 "WCHAN": "-" "TT": "??", "STAT": "Ss" "STARTED": " "TIME": "0:0 "COMMAND": "



2

Cloud cover percentage is currently 15% in San Francisco




Popular donuts this season include Custard, Super Lemon, and Rainbow

#Firstc Recommend ingredients

Recommendation to stock up on cold ingredients and popular toppings to be

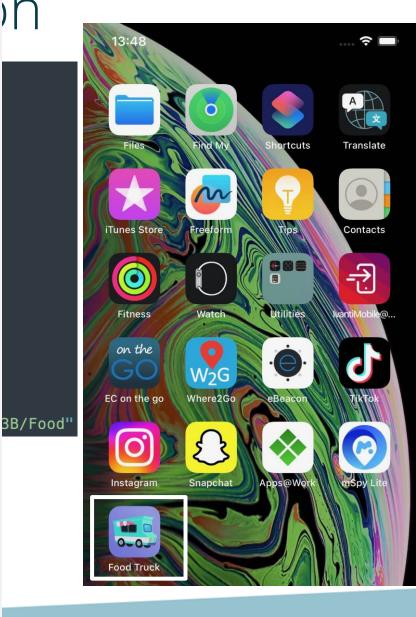


New Orders >



Order#1244 🙁 5





RST CONFERENCE | EMPOWERING COMMUNITIES

Demo: strange processes

root

root

root

root

root

years

mobile

501

CERT-EU

#FirstCON23

0 1000

1504

1499

4004006

0.0 0.2 31 0 407931328



4576 -

s000 S+

9:40PM



0:00.05 ssh -R localhost:7070:localhost:22 david@

Challenges

- Artifacts can change a lot with each (major) release of iOS
 - Formats change
 - Log file contents may be completely different
 - Can disappear « randomly »
 - •

. . .

- Log formats are not properly documented by Apple
- Many differents formats and data encoding types
- Need to differentiate relevant vs non relevant data



#FIR51C0N23



Limitations

- Sysdiagnose is for **diagnostic** purpose
 - Doesn't contain user data
- For example, the Kaspersky Operation Triangulation detection tool relies on artifacts that are **only in a full device backup**
 - Check modification to SMS attachment database and its properties
 - Check preferences that are not copied into a sysdiagnose file
 - Detection via sysdiagnose is unknown
- You need to be aware of the difference between a sysdiagnose and a full backup (via respective pros and cons)



#FIR51(0)/23



Future



#FirstCON23

35TH ANNUAL

FIRST CONFERENCE

MONTRÉAL

JUNE 4-9,2023

Future

We plan to...

- Extend the coverage and support future iOS versions
- Add support for more Apple devices (watchOS, tvOS, macOS...)
- Bring more **analysers** to support analysts
- Validate the **effectiveness** of this approach on as many use-cases as possible (and share the results back with this community)
- Remember: this is an open source framework. It's here for you, your use-cases... feel free to adapt, rip, copy & mix





Validating effectiveness

- We are searching for sysdiagnose of compromised devices
 - Any version of iOS
 - Can be shared under [TLP:RED]

Goals?

- Confirm effectiveness of this framework with more samples
- Identify gaps / issues / improvements
- Make this tool more useful for our community







References & acknowledgments

- Sarah Edwards for the discussion that triggered this
- Mattia Epifani, Heather Mahalik and Cheeky4n6monkey for the iOS_sysdiagnose_forensic_scripts (GitHub)
- Johan Berggren (TimeSketch, google)
- Amnesty International Pegasus Report






One last word...

- Again, this is a free, open source project <u>https://github.com/EC-DIGIT-CSIRC/sysdiagnose</u>
 - Using the European Union Public License (EUPL)
- Feel then free to
 - Use it

. . .

- Extend it
- Propose changes





#FirstCON23



Thank you

